South West Victoria Dairy extension network 2014.

Dr Barbara King





Massey University 8<sup>th</sup> October 2014

### **Key ideas**

- Agricultural extension occurs within networks
- Understanding extension networks helps to realise opportunities for collaboration across diverse providers and users of knowledge
- Combining knowledge is a relational process that underpins innovation

## Premise of social network analysis

- Relationships are the primary focus rather than attributes of individuals
- Social network analysis gives visual clues about relational connections

## Case study location: South West Victoria



## **SNA Study**

- Longitudinal study of the SW Victorian dairy extension network
- Benchmark in 2014
- Two further network analyses to track change in 2015 and 2016
- Relational question:

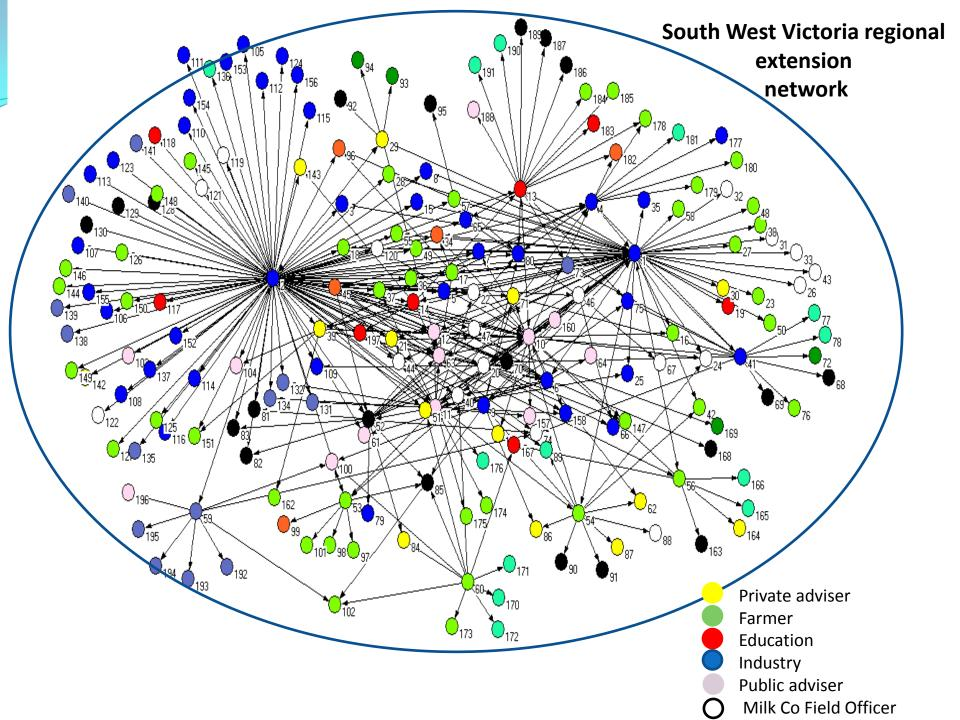
Within your region who do you talk to about extension planning, services and resources for dairy farmers?

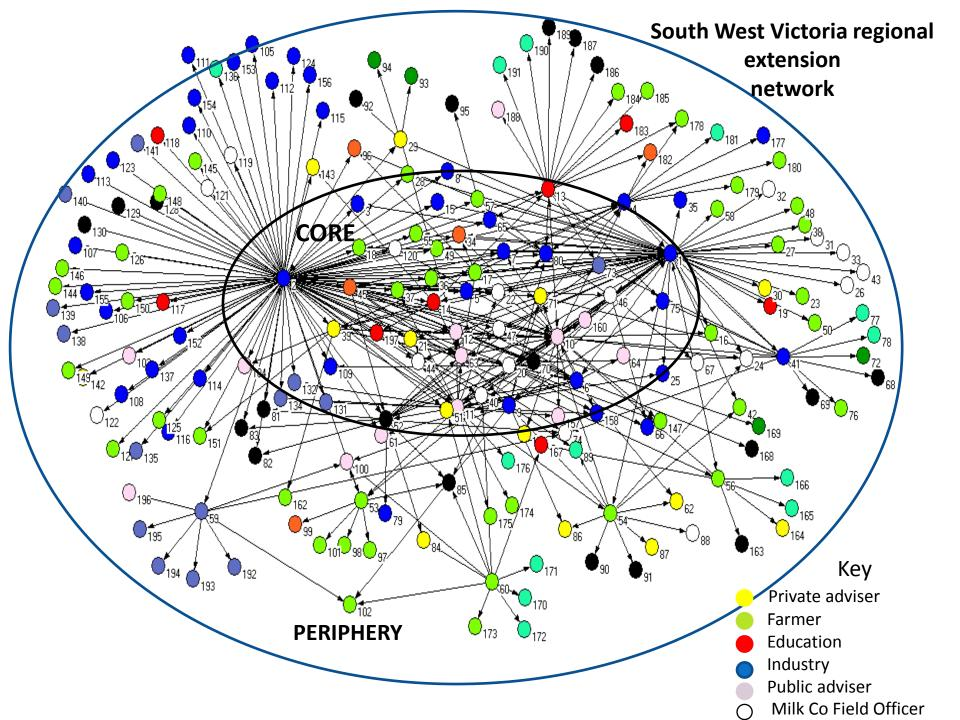
### **Network questions**

- How well are network members connected to support extension for dairy farmers?
- What are the strengths and weaknesses of the network?

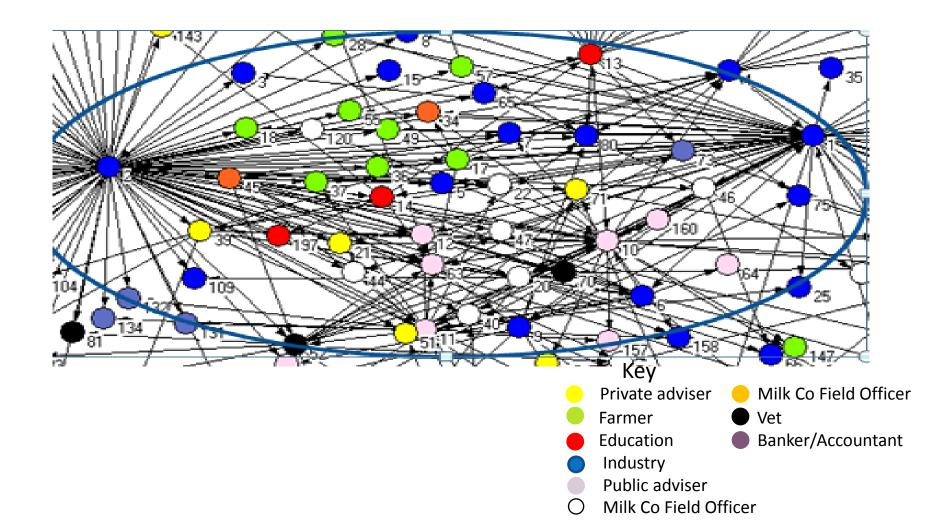
### Key for network groups

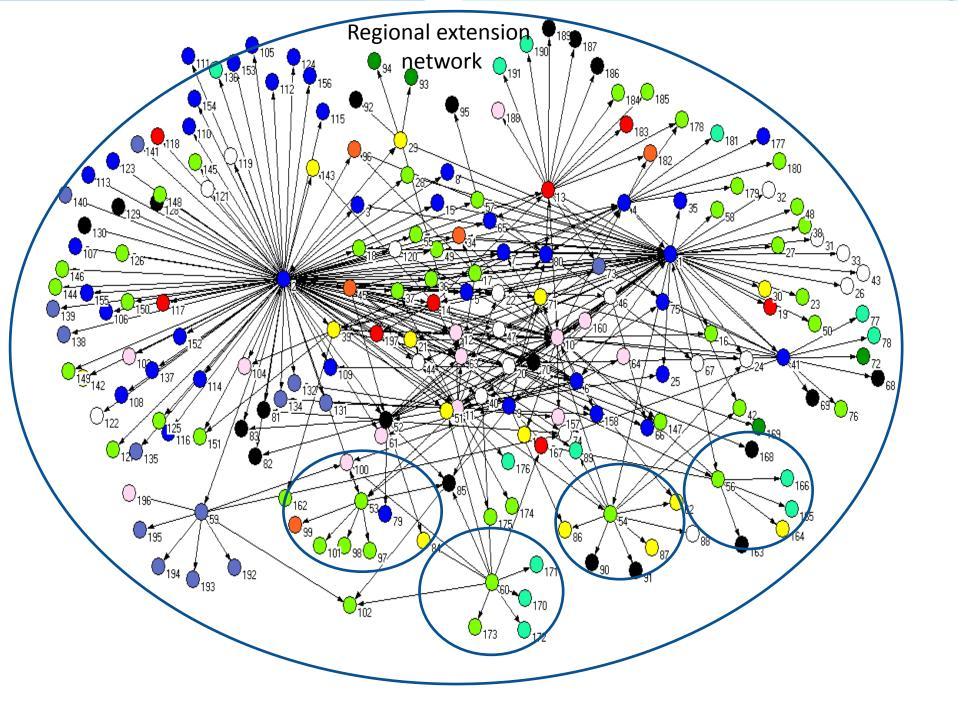
Node colour	Network group
	Private adviser/consultant
	Farmer
	Education e.g. NCDEA
	Industry e.g. WestVic Dairy, DA
	Public adviser e.g. DEPI
$\bigcirc$	Milk company field officer
	Milk company management
	Vet
	Accountants and bankers
	Agribusiness/rural merchants
	Other e.g. researcher



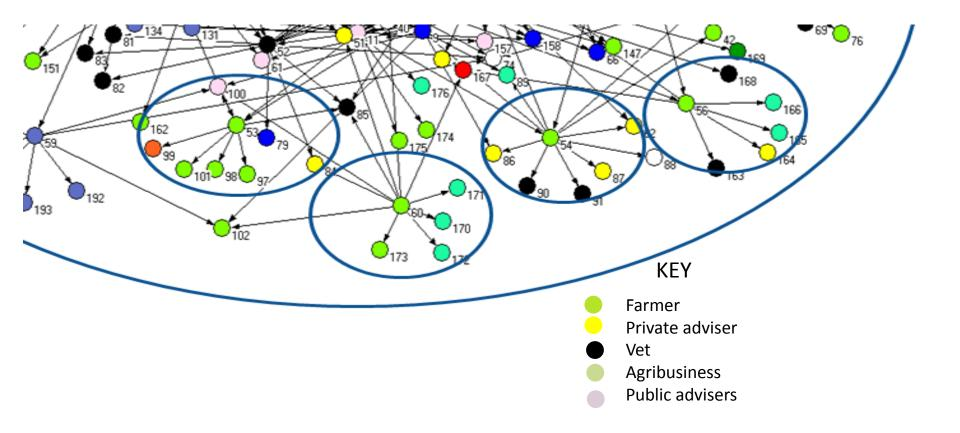


# **Network core**





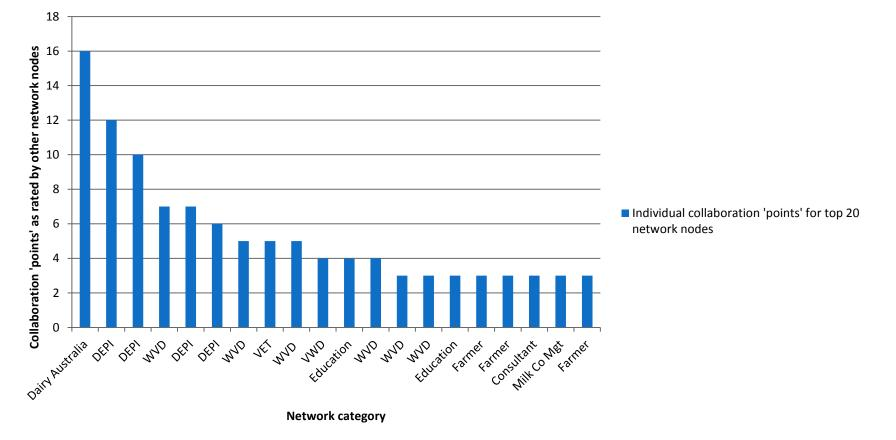
### Farm specific networks



### Collaboration

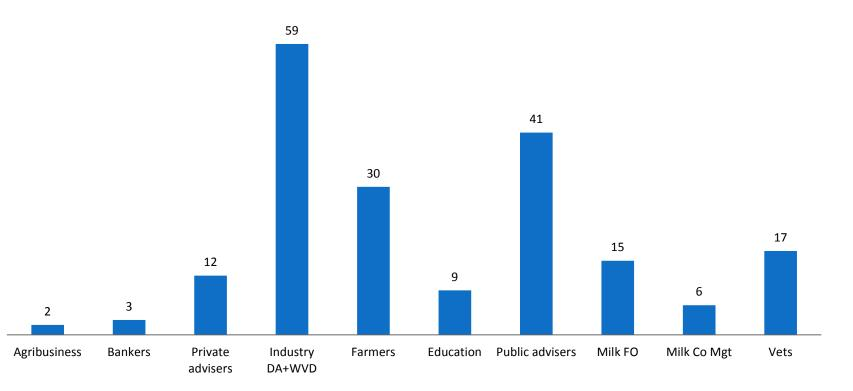
# Who do you consider to be very collaborative with respect to extension in South West Victoria?

Individual collaboration results for top 20 network nodes



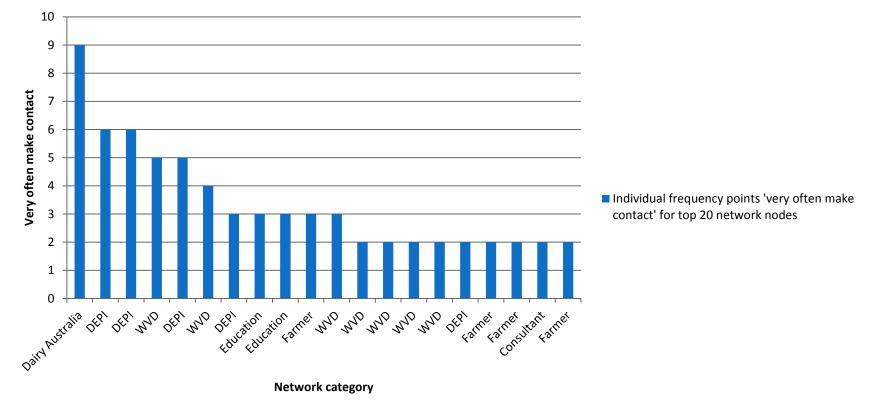
## **Collaboration by grouping**

West Victoria Dairy extension network: collaboration results by grouping (very collaborative )



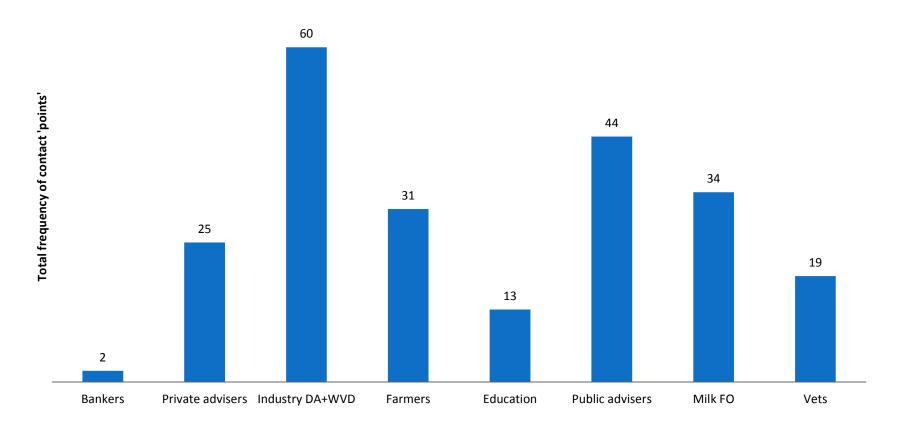
### **Frequency of interaction** *How frequently to do talk with each person?*

Individual frequency points 'very often make contact' for top 20 network nodes



### Frequency of contact by grouping

West Victoria Dairy extension network: 'frequency of contact'



### Findings – network core

- Highly connected core of extension stakeholders
- Industry (blue nodes) are well positioned to act as brokers between other groups in the network
- Government extension advisers still a strong presence, and influence in the network

### **Findings - network periphery**

- Farmers create their own networks directly with industry, public and private advisers, vets and agribusiness
- Agribusiness has weak connections with other network groups except farmers
- Vets and milk company field officers are moderately connected in the network

### **Opportunities**

- Review some activities in the network core – is there overlap/duplication
- Strengthen connectivity with weakly connected groups e.g. researchers
- Potential to strengthen connections of education and financial services to support dairy extension

### **Further questions**

- How can the innovation potential of the network be supported and strengthened?
- What could a more competitive and innovative dairy extension network look like?



#### MELBOURNE

© Copyright The University of Melbourne 2011