
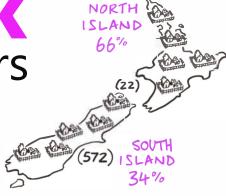
The Survey of Rural Decision Makers (SRDM) is a biennial survey of New Zealand's primary sector conducted by Manaaki Whenua -Landcare Research since 2013.



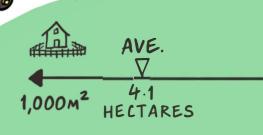


THESE RESULTS ARE FOR THE 3,175 LIFESTYLE BLOCK OWNERS WHO RESPONDED





Lifestyle blocks in all regions were represented in the survey, from 22 in Nelson to 572 in Canterbury

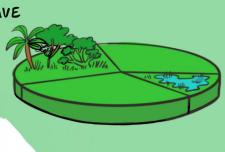




< 20 HECT.

35% of lifestyle blocks are GST registered





12% HAVE WETLANDS

19%

## 80% of lifestyle block owners have



60% have cattle 41% have sheep 40% have poultry 19% have horses 8% have bees

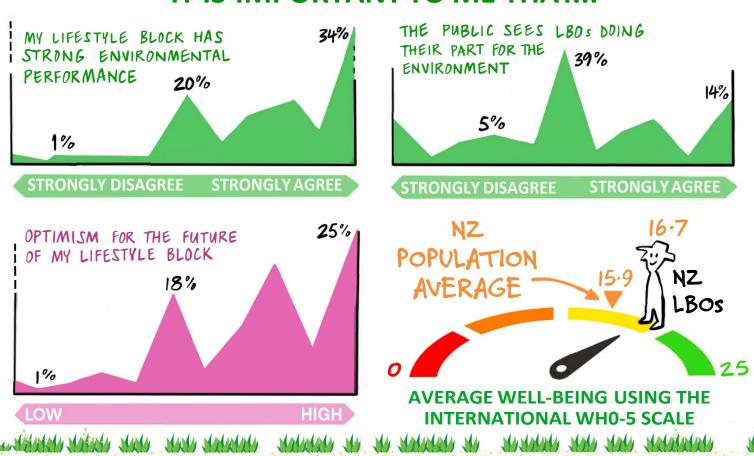
5% have pigs 5% have goats 3% have llamas or alpacas < 1% have deer

< 1% have emus or ostriches

AND 17% OF LIFESTYLE BLOCK OWNERS GRAZE IN LIVESTOCK



## "IT IS IMPORTANT TO ME THAT..."



The Survey of Rural Decision Makers is designed to build a better picture of decision making at the farm level, tackling topics that cannot be easily addressed in official statistics or directly by organisations. It is a valuable resource for policy makers, regional councils, industry groups and businesses.

Manaaki Whenua

Landcare Research

For further information, please contact Christine Harper: harperc@landcareresearch.co.nz or Pike Stahlmann-Brown: brownp@landcareresearch.co.nz

Further results will be added to our website as they become available: www.landcareresearch.co.nz/srdm-2021